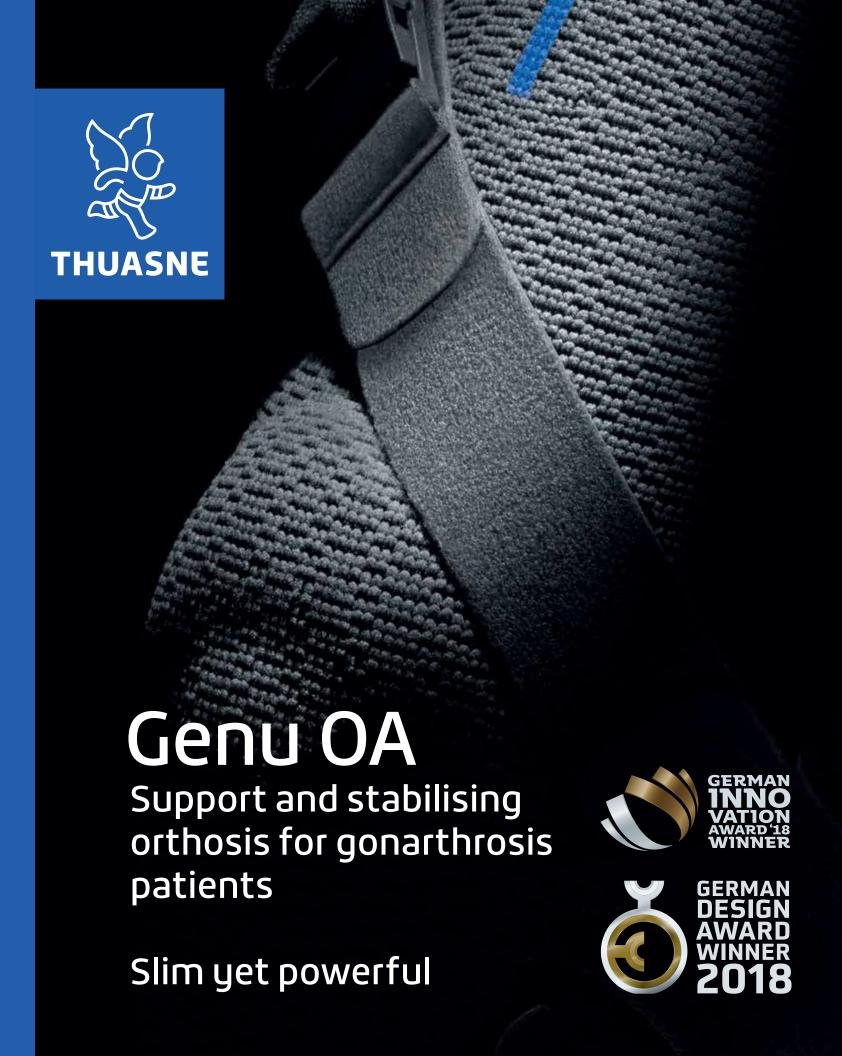


1881887	2012						
Indications	Gonarthrosis; to partially support the medial or lateral compartment						
How it works	Uses the 3-point principle to support one compartment and physiologically stabilises the knee joint with adjustable restriction of flexion/extension.						
Colour	Anthracite						
Size	3XL 4XL	38 - 41 41 - 44 44 - 47 47 - 50 50 - 53 53 - 57 57 - 61 61 - 66	cumference inch 15 - 16 16 - 17 1/4 17 1/4 - 18 1/2 18 1/2 - 19 3/4 19 3/4 - 21 21 - 22 22 1/2 - 24 24 - 26 ft, medial left /later	28 - 31 31 - 34 34 - 37 37 - 40 40 - 43 43 - 46 46 - 49 49 - 52	11 - 12 1/4 12 1/4 - 13 1/2 13 1/4 - 14 2/3 14 2/3 - 15 3/4 15 3/4 - 17 17 - 18 18 - 19 1/3 19 1/3 - 20 1/2	4 + +	<u> </u>
ProdCode	35 047						



The exclusive Canadian distributor for Thuasne USA

5545 St. Jacques O. Montreal, Qc H4A 2E3
O: 514.369.3311
Toll Free / Sans frais : 1.877.222.3311Fax Toll Free / Telec sans frais : 1.877.527. 3311



Gonarthrosis

Knee arthrosis – also known as gonarthrosis – occurs when cartilage degenerates in the knee joint. It is defined as a degenerative disease of the joint leading to a growing loss of cartilage as time progresses and resulting in pain, restricted mobility or a feeling of stiffness. Over time, these symptoms increase and the phases where the patient is pain free become generally

The causes of arthrosis can be manifold:

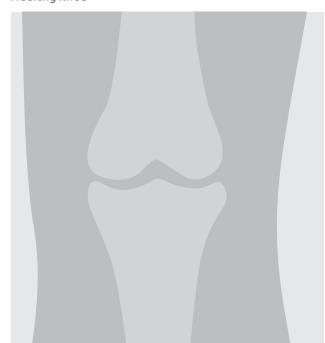
The knee is already exposed to severe stress in everyday life, but this stress increases when exercising or working. Increased movement increases the risk of injury, and signs of wear can occur more frequently and often. Since arthrosis is incurable, treatment must focus on delaying its progression. Specific treatment to alleviate pain and improve mobility is particularly important. In the early stages, arthrosis is usually treated with conservative means to make the pain easier to bear, and to delay wear and maintain mobility of the joint.

Orthoses – such as Genu OA made by THUASNE – are part of these conservative treatment options. Genu OA features not just an extraordinarily sophisticated design; its performance in respect of medical benefit and patient compliance is also outstanding:

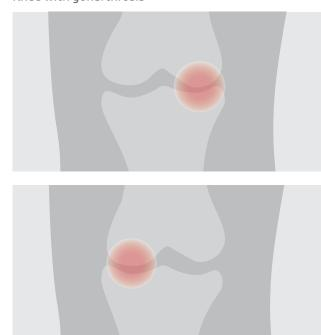
"The 'Genu OA' orthosis not only offers good corrective performance; it is also extremely comfortable to wear. It is easy to use, quick to put on and adjust, and can be worn under clothing or when exercising. The results of the randomised comparative study on clinical endpoints from a patient's perspective reveal the good medical benefit to be gained when patients with knee arthrosis wear the 'Genu OA' orthosis compared to standard treatment. The superb comfort and ease of use make the orthosis more acceptable, thus enhancing the chances of successful therapy."

(Abstract from "Prospective randomised comparative study to prove the medical benefit and suitability for use of the 'Genu OA' knee orthosis" (Prospektive randomisierte vergleichende Studie zum Nachweis des medizinischen Nutzens und der Gebrauchstauglichkeit der Knieorthese "Genu OA") written by Dr. med. Michael Benning and Reinhold Schneider-Nieskens, issue 12/2016 - 02/2017)


Healthy knee



Knee with gonarthrosis



Slim yet powerful



VATION

AWARD'18

DESIGN





Silicone threads in the top knitted edge

lessen the threat of the orthosis slipping.



Both medial and lateral arthrosis can be treated

e.g. medial right/lateral left or medial left/lateral



Individually adjustable straps on the front and back of the orthosis

for personalised adjustment to ensure the orthosis fits firmly.



Cross-over straps

for dedicated support and optimised pressure distribution.



Individually adjustable angles

for an optimised fit.



Flat joint developed specially for the orthosis

fits close to the leg without being conspicuous.

Flexion and extension settings

Flexion settings: 20°, 40° Extension settings: 0°, 10°



Magnetic fasteners at the front

make the straps easy to open and close.